# HOMEPLACE

### Specification Sheet

## "Kilgore Reverse"

#### **Features**

- Certified 304 Grade 15 gauge stainless steel.
- Handmade farmhouse design.
- Dual compartments.
- Available in either "Zero Edge", or R15mm rounded "Radial" inside corners.
- Unique sound-deadening system with sound pads and a special coating.
- Lustrous and enduring finish which compliments any decor.
- Limited lifetime warranty.



"Handmade" Farmhouse Kitchen



### Shown with "Zero-Edge" corners

--- Dimensions ---Outer 33" x 20" x 10" Left Bowl 13" x 18" x 10" Right Bowl 17" x 18" x 10"

Model	Description	Colors / Finishes
HBO3320AR-N - "Kilgore Reverse"	Handmade Farmhouse Sink with "Zero Edge" Corners	N/A
HR-HBO3320ARB-N - "Kilgore Reverse Radial"	Handmade Farmhouse Sink with R15mm inside "Radial" Corners	N/A

### **Included Components**

- Mounting Clips
- Cut-out template

### **Optional Accessories**

- Sink Small Bowl Grid #GD-131
- Sink Big Bowl Grid #GD-132
- LI-XD Strainer w/ Basket

#### Colors / Finishes

N/A None Applicable

### **Codes / Standards Applicable**

Specified model meets or exceeds the following:

**UPC** Certified



### **Product Specification**

This handmade farmhouse sink shall be a dual compartment with rectangular bowls, featuring either "Zero-Edge", or R15mm rounded "Radial" inside corners. Sink shall be 33" in length and 20" in width, with each bowl having a depth of 10". Sink shall be made of 15 gauge stainless steel. Sink shall include installation hardware.

Sink shall be Homeplace Models HBO3320AR-N, "Kilgore Reverse", and HR-HBO3320ARB-N, "Kilgore Reverse Radial".

## "Kilgore Reverse"

### **TECHNICAL INFORMATION**


Fixture*		
Basin Area (Left Bowl)	13" x 18"	
Basin Area (Right Bowl)	17" x 18"	
Water Depth (Left Bowl)	10"	
Water Depth (Right Bowl)	10"	
Drain Hole (Each Bowl)	3-5/8" D	
*Approximate measurements for comparison only.		



Product Image (Shown with "Zero-Edge" corners)

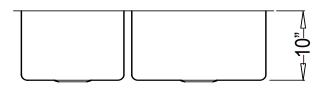


"Zero-Edge" Corner Detail

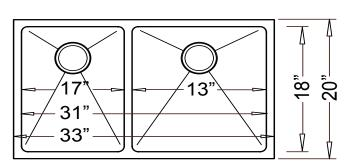


R15mm "Radial" Corner Detail

**Front View** 



**Top View** 



Product Diagram (Shown with "Radial" corners)