HOMEPLACE

Specification Sheet

"Bowie"

Features

- Certified 304 Grade 15 gauge stainless steel.
- Handmade farmhouse design.
- Dual compartments.
- Available in either "Zero Edge", or R15mm rounded "Radial" inside corners.
- Unique sound-deadening system with sound pads and a special coating.
- Lustrous and enduring finish which compliments any decor.
- Limited lifetime warranty.

"Handmade" Farmhouse Kitchen



Shown with "Zero-Edge" corners

--- Dimensions --Outer
32" x 19" x 10"
Left Bowl
14-1/2" x 17" x 10"
Right Bowl
14-1/2" x 17" x 10"

Model	Description	Colors / Finishes
HA120B-N - "Bowie"	Handmade Farmhouse Sink with "Zero Edge" Corners	N/A
HR-HA120B-N - "Bowie Radial"	Handmade Farmhouse Sink with R15mm inside "Radial" Corners	N/A

Included Components

- Mounting Clips
- Cut-out template

Optional Accessories

- Sink Grid Set #GD-124
- LI-XD Strainer w/ Basket

Colors / Finishes

N/A None Applicable

Codes / Standards Applicable

Specified model meets or exceeds the following:

UPC Certified



Product Specification

This handmade farmhouse sink shall be a dual compartment with rectangular bowls, featuring either "Zero-Edge", or R15mm rounded "Radial" inside corners. Sink shall be 32" in length and 19" in width, with each bowl having a depth of 10". Sink shall be made of 15 gauge stainless steel. Sink shall include installation hardware. Sink shall be Homeplace Models HA120B-N, "Bowie", and HR-HA120B-N, "Bowie Radial".


"Bowie"

TECHNICAL INFORMATION


Fixture*		
Basin Area (Left Bowl)	14-1/2" x 17"	
Basin Area (Right Bowl)	14-1/2" x 17"	
Water Depth (Left Bowl)	10"	
Water Depth (Right Bowl)	10"	
Drain Hole (Each Bowl)	3-5/8" D	
*Approximate measurements for comparison only.		



Product Image (Shown with "Zero-Edge" corners)

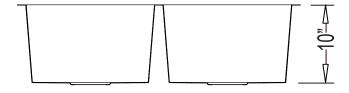


"Zero-Edge" Corner Detail

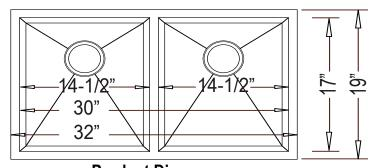


R15mm "Radial" Corner Detail

Front View



Top View



Product Diagram (Shown with "Zero-Edge" corners)