

Specification Sheet



Farmhouse Kitchen

Features

- Certified 304 Grade Stainless Steel.
- Farmhouse Style.
- Dual Compartments.
- Zero-Radius Inside Corners.
- Unique sound-deadening system with sound pads and a special coating.
- Lustrous and enduring finish which compliments any decor.
- Limited lifetime warranty.



Dimensions		
Outer	33-1/2" x 17-1/2"	
Left Bowl	20-1/2" x 15-1/2"	
Right Bowl	10" x 15-1/2"	
Depth (Left)	10"	
Depth (Right)	8"	

Model	Description	Colors / Finishes
LI-2100	Farmhouse Sink	Brushed Nickel Deck

Included Components

- Grid Set
- Single Deluxe Drain
- Colander
- Cutout template
- Mounting Hardware

Optional Accessories

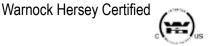
N/A (All accessories included)

Colors / Finishes

• N/A None Applicable

Codes / Standards Applicable

Specified model meets or exceeds the following:



Product Specification

This farmhouse sink shall have dual compartments with bowls featuring zero-radius inside corners. Sink shall be 31-1/2" in length and 17-1/2" in width, with a left bowl depth of 10" and a right bowl depth of 8". Sink shall be made of certified 304 grade 16 gauge stainless steel. Sink shall include grid, deluxe drain, Colander ind installation cutout template. Sink shall be C-Tech Model LI-2100.

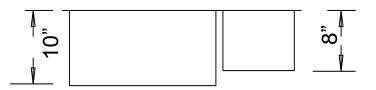
LI-2100

TECHNICAL INFORMATION

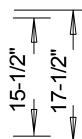
Fixture*		
Basin Area (Left Bowl)	20-1/2" x 15-1/2"	
Basin Area (Right Bowl)	10" x 15-1/2"	
Water Depth (Left Bowl)	10"	
Water Depth (Right Bowl)	8"	
Drain Hole (Each Bowl)	3-5/8" dia.	
*Approximate measurements for comparison only.		



Product Image



20-1/2" 10"



Product Diagram

Front View

Top View