

Specification Sheet

LI-2000-R

Farmhouse Kitchen

Features

- Certified 304 Grade Stainless Steel.
- Farmhouse Style.
- Dual Compartments.
- Inside Rounded Corners.
- Unique sound-deadening system with sound pads and a special coating.
- Lustrous and enduring finish which compliments any decor.
- Limited lifetime warranty.



Dimensions	
	33-1/2" x 18"
	15-1/4" x 16"
	15-1/4" x 16"
Depth (Left)	10"
Depth (Right)	
Deptil (Night)	10

Model	Description	Colors / Finishes
LI-2000-R	Farmhouse Sink	Brushed Nickel Deck

Included Components

- Grid Set
- Single Deluxe Drain
- Colander
- Cutout template
- Mounting Hardware

Optional Accessories

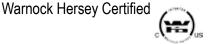
N/A (All accessories included)

Colors / Finishes

• N/A None Applicable

Codes / Standards Applicable

Specified model meets or exceeds the following:



Product Specification

This farmhouse sink have dual compartments with bowls featuring inside rounded corners. Sink shall be 33-1/2" in length and 18" in width, with each bowl having a depth of 10". Sink shall be made of certified 304 grade 16 gauge stainless steel. Sink shall include grid, deluxe drain, Colander ind installation cutout template. Sink shall be C-Tech Model LI-2000-R.

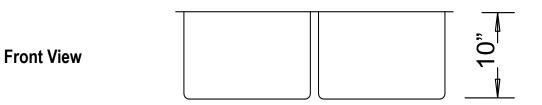
LI-2000-R

TECHNICAL INFORMATION

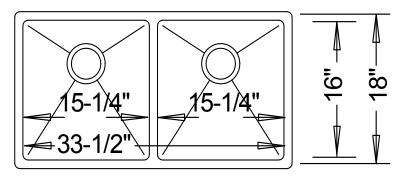
Fixture*		
Basin Area (Left Bowl)	15-1/4" x 16"	
Basin Area (Right Bowl)	15-1/4" x 16"	
Water Depth (Left Bowl)	10"	
Water Depth (Right Bowl)	10"	
Drain Hole (Each Bowl)	3-5/8" dia.	
*Approximate measurements for comparison only.		



Product Image



Top View



Product Diagram