



### **Polished Chrome**

The integrity of solid brass plated in highly polished chrome for a stunning mirror smooth finish lends authenticity to modern retro designs and futuristic high tech settings.

### Satin Nickel

The perfect design solution for applications when both silver tones and an aura of understated sophistication are needed.

For warranty questions or any other information on WATERLOO Faucets, please contact your selling dealer first. If needed, you may then contact the exclusive WATERLOO distributor Chemcore Industries at 1-866-2436267 or email sales@chemcore.com







## Model: WL-V-125000-ZZ

# Description -

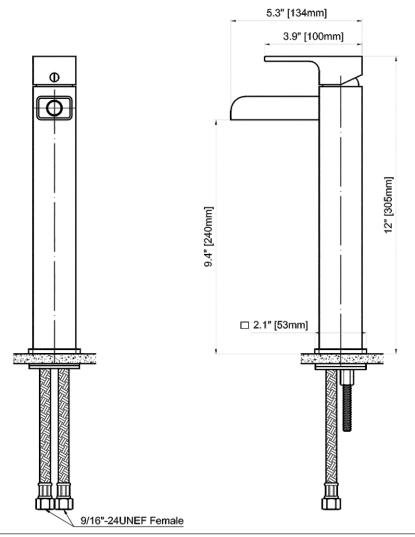
- Vessel Filler Faucet
- 35mm Ceramic Cartridge(NTK Ceramic Disc)
- Brass Waterway, Brass Spout
- Water Saving 2.2 GPM Aerator (1.5 GPM Optional)
- Metal Lever Handle (ADA)
- 3/8"Comp x 24" C/H S.S. Braided Supply Hose
- With Locking Nut Mechanism

# Compliance

- · Complies with the requirements of CUPC
- Complies with NSF
- Complies with AB1953
- Complies with ASME

### Warranty

• Limited Lifetime Warranty



For warranty questions or any other information on WATERLOO Faucets, please contact your selling dealer first. If needed, you may then contact the exclusive WATERLOO distributor Chemcore Industries at 1-866-2436267 or email sales@chemcore.com



# Model: WL-V-125000-ZZ

Available Finishes Chrome (CP) Satin Nickel (SN)

•

### Standards

NSF/ANSI 61	
Un	
PC	
$\langle \gamma$	
c 🗸 s	

IAPMO UPC/CUPCNSF 61-9

ASME A112.18.1



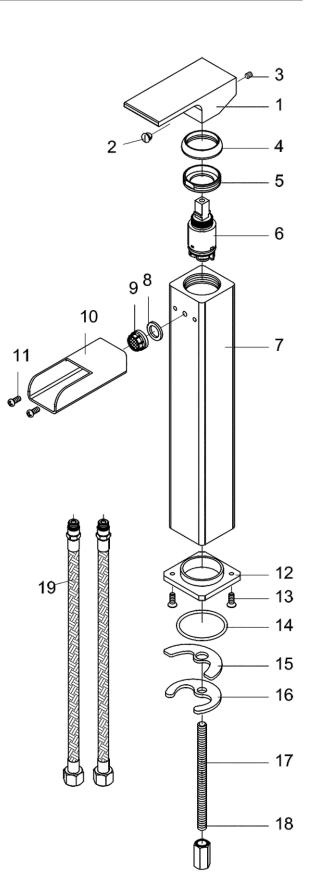
• CAAB-1953



Ġ

ADAAccessibility Guidelines

NO.	PART TITLE	MATERIAL	Q'TY	PART NO.
1	HANDLE	BRASS	1	
2	HANDLE COVER	ABS	1	
3	HANDLE SCREW	STAINLESS	1	
4	CAP	BRASS	1	
5	ADJSTRING	BRASS	1	
6	CERAMIC BODY	ABS,CERAMIC	1	
7	FAUCET BODY	BRASS	1	
8	WASHER	NBR	1	
9	AERATOR CAP	BRASS	1	
10	SPOUT	BRASS	1	
11	SET SCREW	STAINLESS	2	
12	BASE	ZINC	1	
13	SET SCREW	STAINLESS	2	
14	O-RING	NBR	1	
15	WASHER	NBR	1	
16	WASHER	STEEL	1	
17	BOLT	STAINLESS	1	
18	LOCK NUT	BRASS	1	
19	HOSE	STAINLESS, PVC	2	
20				
21				
22				



For warranty questions or any other information on WATERLOO Faucets, please contact your selling dealer first. If needed, you may then contact the exclusive WATERLOO distributor Chemcore Industries at 1-866-2436267 or email sales@chemcore.com



# **Instruction Sheet**

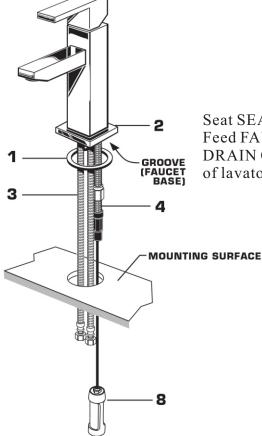
**INSTALLATION STEPS:** 

Please read carefully before installation.

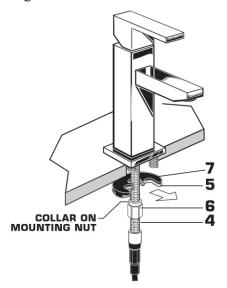


### Model Number:

WL-V-125000-CP WL-V-125000-SN



Seat SEAL [1] into under side of FAUCET BASE [2]. Feed FAUCET SUPPLIES [3], MOUNTING STUD [4] and DRAIN CABLE ASSEMBLY [8] through the mounting hole of lavatory or mounting surface.



From below, push GASKET [7] and RETAINING WASHER [5] onto MOUNTING STUD [4]. Secure Faucet with MOUNTING NUT [6], pulling faucet to front of sink, so SUPPLIES [3] rests against mounting hole. Before final tightening, make sure collar on MOUNTING NUT [6] is seated into RETAINING WASHER [5].

Adjust Faucet so that it is centered. Tighten MOUNTING NUT [6] to complete faucet mounting

#### Maintenance:

Your new faucet is designed for years of trouble-free performance. Keep it looking new by cleaning it periodically with a soft cloth. Avoid abrasive cleaners, steel wool and harsh chemicals as these will dull the finish and void your warranty.

For warranty questions or any other information on WATERLOO Faucets, please contact your selling dealer first. If needed, you may then contact the exclusive WATERLOO distributor Chemcore Industries at 1-866-2436267 or email sales@chemcore.com