

Specification Sheet

RG35SHAP

Features

- Certified 304 Grade 15 Gauge Surgical Stainless Steel.
- Farmhouse Apron Design with Reveal Cutout.
- Single Compartment.
- Rectangular Bowl.
- Ledge near top of sink where most included accessories sit.
- Lustrous and enduring finish which compliments any decor.
- Limited lifetime warranty.

Undermount Kitchen



| Dimensions | | |
|------------|---------------------|--|
| | 35" x 21-7/8" x 10" | |
| Inner: | 31" x 17" x 10" | |

| Model | Description | Colors / Finishes |
|----------|----------------------|-------------------|
| RG35SHAP | Farmhouse Apron Sink | N/A |

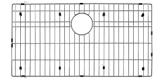
Included Components

- Cutting Board (Sits on top of sink)
- Roll-Up Dish Rack (Sits in ledge)
- Colander (Sits in ledge)
- Grid
- Strainer
- Installation Template
- Mounting Clips











Optional Accessories

Cutting Board with Bowl(CB-011, CB-011-BWL)I
 (Sits in Ledge, Board and Bowl Sold Separately)



CB-011, CB-011-BWL

Colors / Finishes

N/A None Applicable

Codes / Standards Applicable

Specified model meets or exceeds the following:

UPC Certified



Product Specification

This Farmhouse Apron sink shall be a single compartment with rectangular bowl. It shall be 35" in length and 21-7/8" in width, with a depth of 10". It shall feature a ledge near the top of the sink where most included accessories sit.

Sink shall be made of 15 Gauge Stainless Steel. Sink shall be Ridge Model RG35SHAP.

RG35SHAP

TECHNICAL INFORMATION

| Fixture* | | |
|--|-----------|--|
| Overall Inner Area | 31" x 17" | |
| Water Depth | 10" | |
| Drain Hole | 3-5/8" D | |
| *Approximate measurements for comparison only. | | |

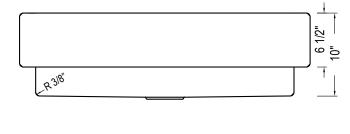


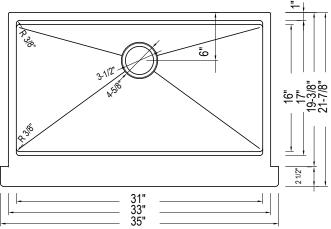
Product Image











Product Diagram